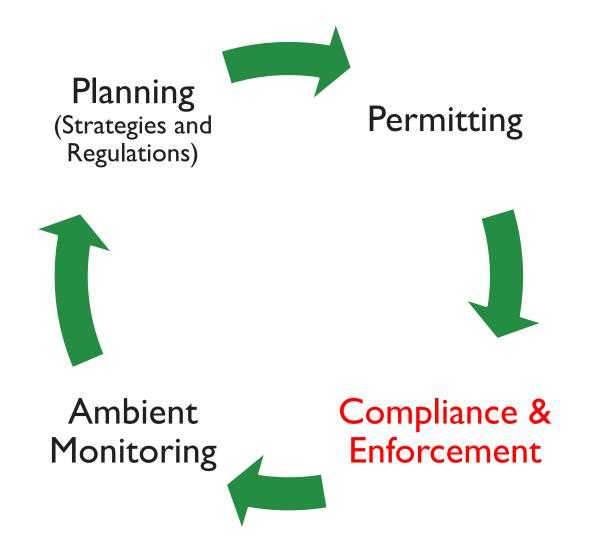


# Air Quality Program





### Compliance & Enforcement: What we Do

- Regulate Permitted Facilities/Equipment
  - Major Source larger emitting facilities, federally regulated Title V program
  - Minor Source smaller sources of emissions regulated by the District
- Investigate Resident Complaints
  - Odor, visible emissions, fugitive dust, engine idling, and asbestos
- Regulate work involving asbestos



### What do we permit?

- Emergency generators
- Boilers
- Crushers/Screeners
- Bag houses
- Paint Booths, Screen Printing
- Cement Mixers
- Dry Cleaners using Tetrachloroethylene ("Perchloroethylene")
- Other equipment/operations that meet the permitting threshold, determined by potential to emit

If it emits, it likely needs a permit.



### Types of Air Quality Community Complaints

- Engine Idling
- Nuisance Odor
- Visible Emissions
- Dust
- Asbestos\*

Anyone can submit an air quality complaint via 311.

\*separate "Clearing the Air"





### WHAT IS ENGINE IDLING?

Engine Idling is the excessive idling (running) of a vehicle engine while the vehicle is:

- Parked
- 2. Stopped
- 3. Standing





# WHY IS ENGINE IDLING A CONCERN FOR DC?

#### PROTECT OUR AIR

- Vehicle exhaust is the single largest source of air pollution in the District.
- Engine idling pollutes the atmosphere, which affects the health of people and the environment.
- Pollutants from vehicles contribute to acid rain, ozone formation, and global climate change.



# WHAT IS THE LAW FOR ENGINE IDLING IN THE DISTRICT?

### 20 DCMR § 900.1

Prohibits the idling of on-road gasoline or diesel-powered motor vehicles on public or private space for more than **three** (3) **minutes** while the vehicle is parked, stopped, or standing, including for the purposes of operating air conditioning or heating equipment.

#### 20 DCMR § 900.2

Prohibits the idling of non-road diesel-powered engines for more than three (3) minutes.



### LEARN THE LAW; KNOW THE EXCEPTIONS

#### YOU ARE ALLOWED TO:

- Idle non-commercial private passenger vehicles (personal vehicles). It is still best not to do so any more than necessary.
- Idle to operate **power take-off equipment**, such as dumping beds, cement mixers, refrigeration systems, content delivery, winches, or shedders.
- Idle for up to five (5) minutes when the temperature is at or below freezing (32 degrees F).
- Idling nonroad engines for up to fifteen (15) minutes when queuing (i.e., intermittently moving forward to perform work).
- Idle **nonroad equipment** for safety, servicing, inspection or emergency purposes.

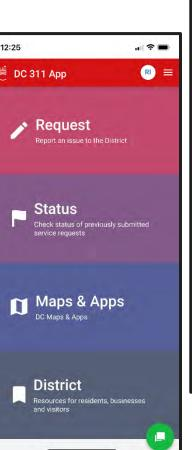


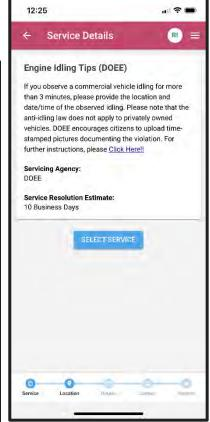
## Community Enforcement through 311

- DOEE encourages taking time-stamped photographs to document engine idling violations and submit through DC 311
- Guidelines for taking photos:
  - There must be at least **two (2) photographs** taken
    - Typically must be taken at least five (5) minutes apart.
    - If the temperature is below 32 F, must be taken at least six (6) minutes apart
  - There must be a photograph of the license plate of the truck or bus
  - There must be at least one photograph that shows any company identifying information or logo, and when on the vehicle, there should be a photograph of the U.S. Department of Transportation (DOT) number on the vehicle.

## Citizen Enforcement through 311

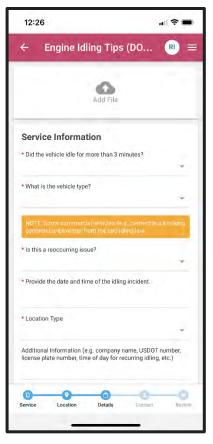


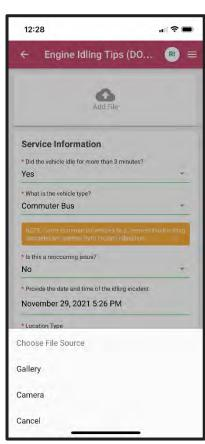


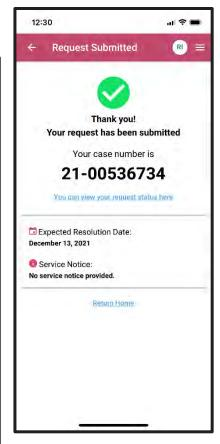


- DC 311 is a free app and a webpage:
  - https://311.dc.gov/citizen/home
- Select "Engine Idling Tips (DOEE)" for your service request type

### Citizen Enforcement on 311 continued...







- Enter details in prompts:
  - vehicle type,
  - rate of occurrence,
  - time/date,
  - location type, and
  - other identifying details
- Upload photographs in the "Add File" feature
- Review entries
- Submit

### What is considered a Nuisance Odor?



20 DCMR 903 states "An emission into the atmosphere of odorous or other air pollutants from any source in any quantity and of any characteristic, and duration which is, or is likely to be injurious to the public health or welfare, or which interferes with the reasonable enjoyment of life and property is prohibited."

Fines start at \$500





# The "Nasal Ranger" device



# How does DOEE conduct an odor inspection?



- Most odor inspections are initiated by complaints/tips in DC 311 or by phone to 202-535-2600
- Inspector visits site of complaint, prioritizing the odor identified in complaint
- Inspector uses the "nasal ranger" to quantify odor intensity when an odor of concern is identified.
- When inspector identifies an odor of 2 dilutions/threshold or greater, they determine source and initiate compliance/enforcement

### What are visible emissions?






- Any readily-perceptible exhaust into the atmosphere originating from any vehicle exhaust pipe, or any commercial/industrial chimney, smokestack, or other exhaust outlet.
- Typically comprised of particulate material (smoke)
- DOEE does not recognize steam as a concern

Fines start at \$1,000



### Smoke vs. Steam

Smoke may vary in color and have indistinct/hazy edges.



Steam may have gap from outlet, always white, tends to have defined edges



### **Fugitive Dust**

• 20 DCMR 199.1 defines fugitive dust as "solid, airborne particulate matter emitted from any source other than through a stack or originating from any activity or process, or both."

Fines start at \$1,000



09.07.2018 13:05

### Do's and Don'ts - Dust

Do: Suppress dust near the source and maintain reasonably clean construction entrance



Don't: leave dust on your neighbor's property for them to clean up



### Do's and Don'ts - Dust

Do: Clean entrances and vehicle tires for vehicles leaving a dusty site



Don't: Wait until dust builds up to start sweeping





### Do's and Don'ts - Dust

#### **Do: Contain your demolition**



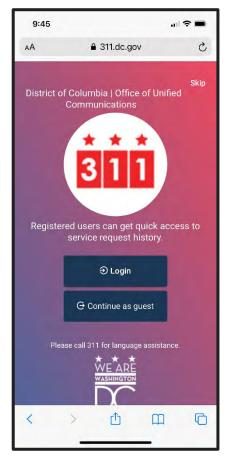
### Don't: do dry demolition without containment



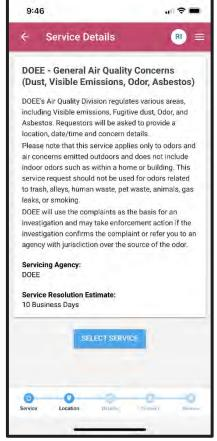




### Service Request in DC 311



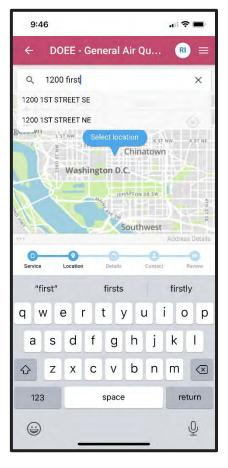


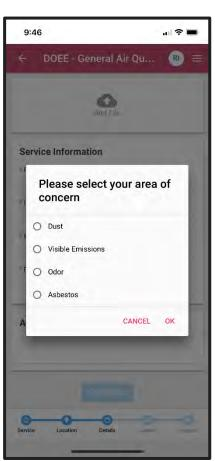


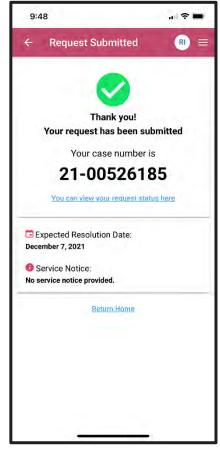
- Visit the DC 311 app or webpage at <a href="https://311.dc.gov/citizen/home">https://311.dc.gov/citizen/home</a>
- Request
- Select DOEE General Air
   Quality Concerns, a catch-all
   Service Request for Dust, Visible
   Emissions, Odor, and Asbestos



### DC 311, continued...







- Select request subtype
- Enter Location
- Add as much detail as possible for inspector (day/s, times, frequency, weather, etc)
- Upload pictures
- Review
- Submit

## Submissions by email

- Email: air.quality@dc.gov
- Please include address of concern in subject line
- Detail date/time of issue, frequency (if recurring typically for odors), any other details you can provide
- Attach any photos



### Request by Phone

- Call 202-535-2600
- If you reach an inspector's voicemail, leave a detailed message, including a call-back number



# When enforcement moves forward using evidence you provide...

- If an inspector identifies an enforceable concern from your photographs and supporting details, that inspector may reach out to you with a partially populated affidavit.
- Review the affidavit, correct and/or add information, sign, date, and return when ready.
- The respondent has an opportunity to respond to DOEE's enforcement notice admitting or denying fault
- If case is not resolved, it may advance to the Office of Administrative Hearings (OAH). With your affidavit, an inspector may be able to present your evidence to OAH on your behalf. You may need to be available for a hearing.